Q13880-AI\_r2



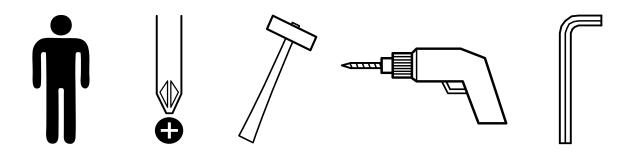
### PLEASE INSPECT ALL PARTS PRIOR TO ASSEMBLY AND CONTACT US IF ANY OF THE PARTS ARE DAMAGED OR MISSING. THIS MUST BE DONE BEFORE ATTEMPTING ASSEMBLY.

### Thank you for purchasing this Chair. Please read the instructions carefully before use to ensure safe and satisfactory operation of this product.

#### Pre-assembly preparation

Please ensure instructions are read in full before attempting to assemble this product

#### **Necessary Tools**



Note: Some of the tools shown here are optional and are required only for quick assembly of this product

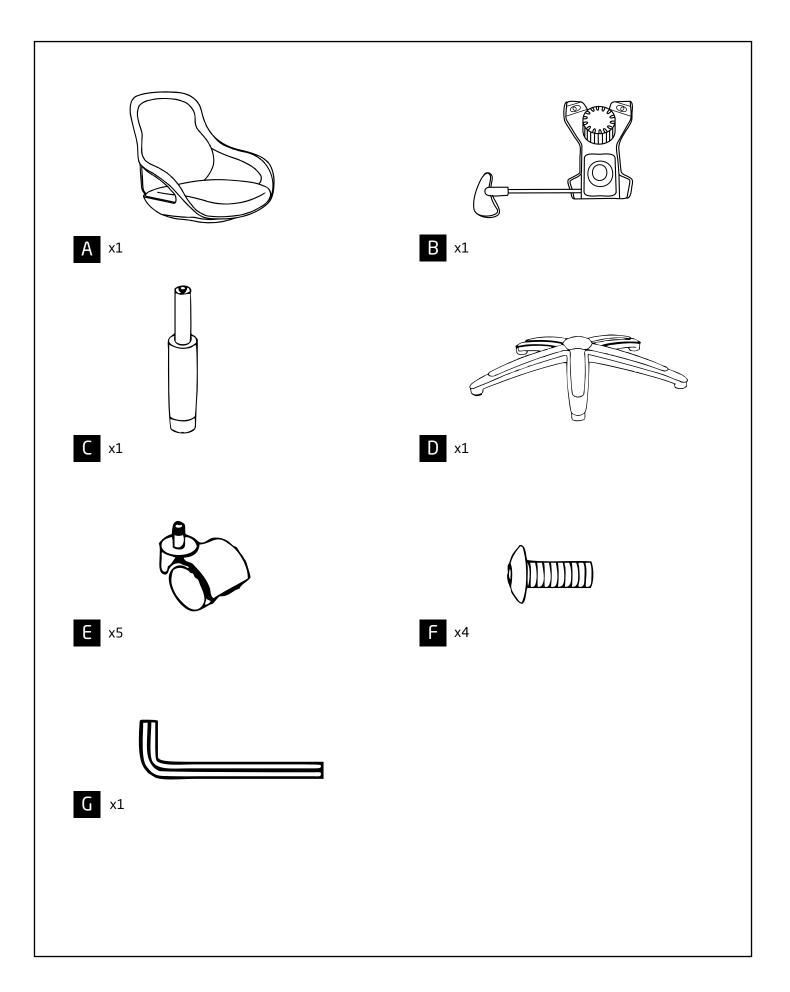
Please check the pack contents before attempting to assemble this product. A full checklist of components is given in this leaflet. If any components are missing, please contact the retailer from whom you bought this product.

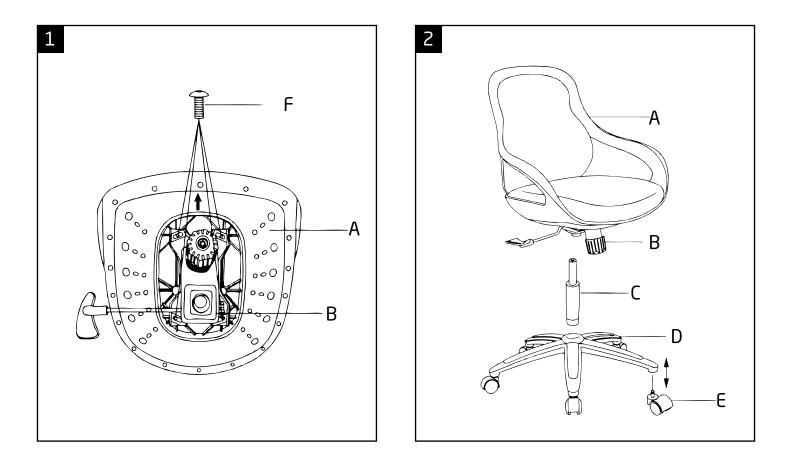
This product is HEAVY, it should be assembled as near as possible to the point of use. TAKE CARE WHEN LIFTING to avoid personal injury and (or) damage to the product.

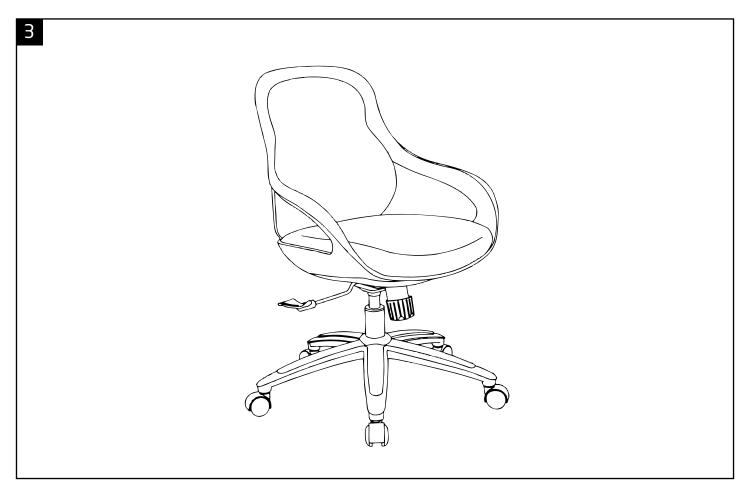
This product takes approximately 15 MINUTES to assemble with 1 PERSON.

The fittings pack contains SMALL ITEMS which should be KEPT AWAY FROM YOUNG CHILDREN.

Read this leaflet in full before commencing assembly.







#### Safety Instructions

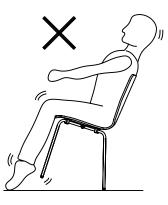
Periodically check all fixings to ensure none have come loose and re-tighten where necessary.

Please take care when handling or moving the furniture as careless handling may cause damage or injury.

Furniture can be dangerous if incorrectly installed. Assembly should be carried out by a competent person. No liability will be accepted for damage or injury caused by incorrectly insalled or assembled furniture.

It is recommended that before moving heavy objects to a new location they are completely dis-assembled to avoid personal injury or damage to the furniture. Please be careful to retain all fittings when doing this.

Never tilt the chair. Ensure the chair is always placed firmly on the ground.



#### WARNING :

Sit on the chair to use the weight of the body to tighten the joint on the column and the seat. Please note this is not a permanent fit due to the rise & fall and 360 degree turning action. Always take care and keep feet clear of base when moving / lifting this product.



Do not stand on chair or use a ladder as this may cause serious injury. Do not use the chair if any part appears damaged, broken or missing. Do not use the chair unless all components are correctly fitted and adjusted.

#### PLEASE KEEP THESE INSTRUCTIONS FOR FUTURE REFERENCE